



Features

- (1) Wide band: High attenuation.
 Band wide: 150kHz ~ 30MHz, 2 stage filter
 (2) Block terminal with cover type
 Simple wire connection, high safety by cover
 (3) Compact, low profile package
 Low profile metal case, 10A type: 26mm

Safety standard

N UL1283, **N** CSA Std. C22. 2 No. 8 📤 (VDE0565 Teil 3, Teil 3A2 EN133200 EN133200

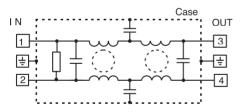
(VDE0565 will expire on July 23, 2003.)

Specifications

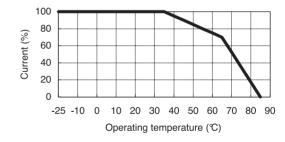
_								
Items Model			MB1206	MB1210	MB1216	MB1220	MB1236	
1	Ratedl voltage (AC, DC	C)	250V					
2	Rated current (AC, DC) (Note 1)	6A	10A	16A	20A	36A	
3	Test voltage (terminal to case, AC 1 minute)		2500V (20mA) at 25°C, 70% RH					
4	Isolation resistance (terr	minal to case, 500VDC)	100MΩ min. at 25°C, 70% RH					
5	Leakage current	125V, 60Hz	0.5mA max.					
		250V, 60Hz	1mA max.					
6	DC resistance		140m Ω max.	50mΩ max.	34m $Ω$ max.	20mΩ max.	9mΩ max.	
7	Temperature rise		40°C max.					
8	Operating temperature		−25 ~ +85°C					
9	Operating humidity		30% ~ 95% RH (No dewdrop)					
10	Storage temperature		−40 ~ +85°C					
11	Storage humidity		10% ~ 95% RH (No dewdrop)					
12	Vibration Sweep: 10 ~ 55 ~ 10Hz (for 1 minute), Amplitude: 1.5mm X, Y and Z axes for 2 hours each							
13	Safety standard		Approved by L	Approved by UL1283, CSA C22.2 No. 8 (C-UL), VDE0565 Teil3, Teil3A2 and EN133200 (VDE)				
14	Weight (typ)		190g	220g	310g	530g	660g	

(Note) : Value at Ta ≦35°C. Refer to the derating curve shown below at Ta > 35°C

■ Circuit



Derating



Request customer specification for further details of specifications, outline, characteristics, etc.
 Read the instruction manual before usage.
 Contact us about delivery before ordering.



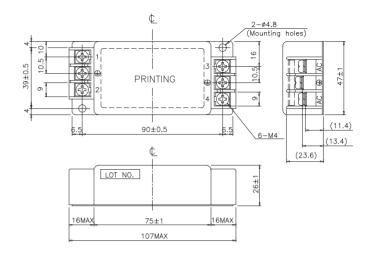
■ MB1206

PRINTING B 3 ± 0.5 C 2 - 04.8 (Mounting holes) PRINTING C 2 - 04.8 (Mounting holes) (11.4 (13.4) (23.6)

100MAX

16MAX

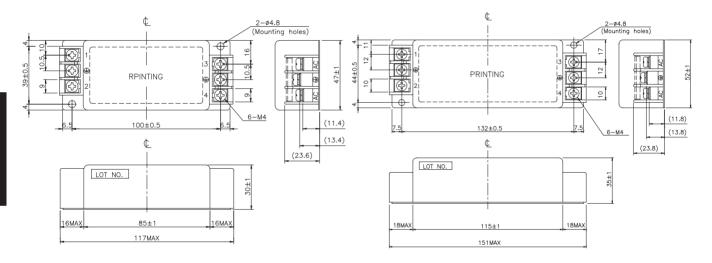
■ MB1210



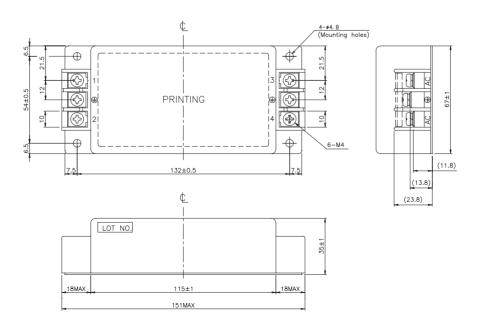
■ MB1216

16MAX

■ MB1220



■ MB1236



Case: Metal

(Unit: mm)

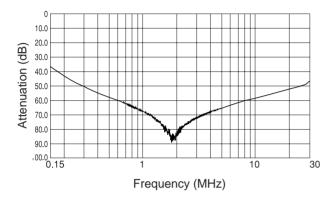
LAMBDA DENSEI-LAMBDA

CHARACTERISTICS

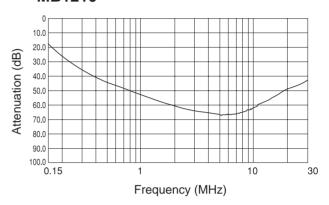
■ Typical Insertion Loss

(1) Asymmetrical

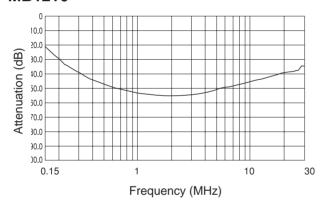
MB1206



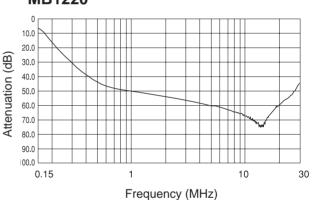
MB1210



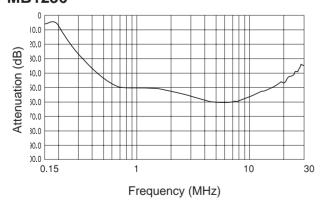
MB1216



MB1220



MB1236



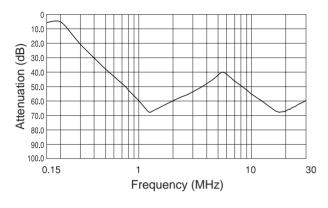
LAMBDA DENSEI-LAMBDA

CHARACTERISTICS

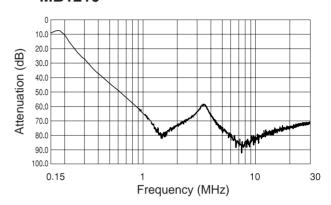
■ Typical Insertion Loss

(2) Symmetrical

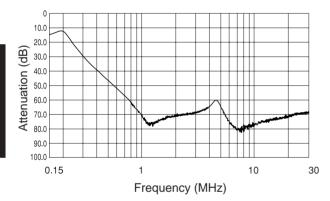
MB1206



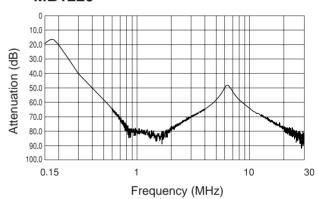
MB1210



MB1216



MB1220



MB1236

